

### Contents

Introduction	4
Features	6
The AW-R32-M and NP-V7-S Heat Pumps	6
Advanced LED Touch Screen Controller	8
Heat Pumps	(
Heat Pump Stand	19
Drain Pan Kit	19
Technical Specification, Heat Pumps	20
Fan Coils	26
Buffer Tanks	27
Multifunctional Tanks	28
Diverting Valves	29
Electrical Heaters	29
Dirtmagplus Filter	3(
ES Products in a System	3





# ES Heat pumps and system solutions for maximum savings

Whether you are heating your property with electricity, oil, wood, pellets or district heating today, you can use a highly efficient ES air-to-water heat pump as a starting point to create great savings, functionality and security in a modern, open and future-proof heating system – with the ability to change and complement the system in the future as your needs change!

Energy Save develops and offer cost effective, smart and flexible solutions for maximum energy savings to the market.

### It's good to be smart - and green!



# **Green ECO-friendly** refrigerant

New ES heat pump line AW-R32 uses an ECO friendly R32 refrigerant. The conventional refrigerants used for inverter heat pumps today has a global warming potential (GWP) more then three times higher than R32 refrigerant which is used for the new ES heat pump line. The units have also less refrigerant volume for the same or even higher heating capacities. With this refrigerant we fulfil the EU norms that are not mandatory yet, but will become in the future. It also contributes to a high efficiency working of the heat pump.



## Low noise units

AW-R32 units use a special variable speed fan motor and fan blades with innovative blade design to reduce the sound level given up from the heat pump. The compressor is placed in an extra compartment that is insulated with sound absorbing materials. With these technologies we achieve low sound levels that makes the units almost not hearable, even running at maximum speeds. The units can also be set to work during the night in even lower sound levels via weekly timers.



# High efficiency heat pumps

ES heat pumps are equipped with the latest technology on the market that is designed specifically for heat pumps, to insure the best performances and low heating costs. Components used in the ES heat pumps are from world-wide known producers, that are making innovations in this field, with a long and successful history.



### **R410A refrigerant**

NP-V7-S units use a R410A refrigerant, which is used for inverter heat pumps for several years and it has proven that it is a reliable and efficient medium for air-to-water heat pump systems as well as for air conditioning units.



### **Control via internet**

Each ES heat pump is equipped with an internet connection that allows the customer monitor and adjust the settings of the heat pump at any given time and place. The unit connects to the internet and can be controlled by any smart device or PC.



# Reliable and efficient technology

All ES heat pumps have a 5-year warranty on the compressor due to the use of highly efficient and reliable compressor technology, that also makes the unit low noise and helps reduce the heating costs to a minimum.



### **Remote control**

ES heat pumps can be connected to an external monitoring and controlling system via a Modbus connection such as a Building management system (BMS). This allows full control of the ES heat pumps with climate control systems currently used in the building.

### The AW-R32-M Series

The AW-R32-M heat pump series uses the latest technologies for maximum efficiency and minimum environmental impact. The units are very quiet thanks to the special designed fans and a noise shielded compressor compartment

The R32 refrigerant is more eco-friendly, and more efficient then other types of refrigerants. The "M" in the name stands for Monobloc, which means the refrigerant system is a factory sealed circuit. The connection between indoor system and outdoor unit, a hydraulic connection, provides an easier installation.

The series contains three different types of indoor units, AWC-version that enables to dock the outdoor unit directly to any given heating system or buffer tank. The AWT/AWST versions have a 250 liter tank for domestic hot water (DHW). AWT has DHW heated through coils in the water volume and AWST has a DHW storage tank. AWT/AWST versions have diverting valve, 3-9 kW electric heater, expansion vessels, etc. While the AWC indoor unit have terminals for connecting a variety of pumps, and valves. The outdoor units have an anti-freezing device, to prevent freezing damage in case of any failure.

Heating power ranges from 6–19 kW. We call the tank versions "All in one" as they are a complete heating/cooling/hot water source you need for your house.

See full range, page 9-12.





# The NP-V7-S Series

The ES NP-V7-S units are highly efficient heat pumps that use a traditional R410A refrigerant. Designed for high performance and long lifespan

The "S" in the name stands for a Split type connection which means that the hydraulic system is connected to the indoor unit. The connection between the indoor and the outdoor unit is made with refrigerant piping. In case of an emergency there is no risk of water freezing in the outdoor unit.

Heating power ranges from 6–13 kW. There are two types, the NPH and the NPT version. The NPH has an indoor unit containing the controls and water pump, suitable for adapting to any existing heating system. The NPT has a so called All-In-One indoor unit, with a water tank for preparing fresh sanitary water. The NPT has a water tank in stainless steel that heats the fresh sanitary water through a coil, on demand.

The NP-V7-S heat pumps will make your home warm and cosy.





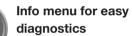
# **Advanced LED Touch Screen Controller**

All ES heat pumps use an advanced LED Touch Screen controller which allows a big range of installation options, ensuring the best performance to reduce heating costs and offer sophisticated safety features for a carefree working of the heat pump.

The state-of-the-art controller has 22 languages and enables you to further maximize your savings and comfort. It has hourly and weekly timer for reduced/increased set point, hot water storage or extra silent mode.

#### **Key features**

- Heating, cooling and DHW mode
- Two mixing heating/cooling circuits
- Night mode
- Controlling additional heating sources
- Dual temperature settings for DHW
- Vacation mode
- Floor curing
- Anti-Legionella function



The Info menu makes an easy diagnostic of the working of the heat pump with a hydraulic and refrigerant scheme containing all needed data at one place.





### **Heat Pumps**

#### **AWC6** – R32-M

Controller: Touch screen

Energy efficiency: A+++ / A++

**SCOP:** 4,74

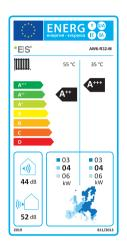
Heating capacity: 6,50 kW

**COP:** 4,70

Max. temperature outlet: 58 °C Working range: -25°C to +65 °C Sound power level: 52 dB(A)

Refrigerant: R32

Technical specifications, see page 20.

















### **AWC9** – R32-M

Controller: Touch screen

Energy efficiency: A+++ / A++

**SCOP:** 4,73

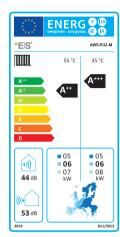
Heating capacity: 9,20 kW

**COP:** 4,71

Max. temperature outlet: 58 °C
Working range: -25°C to +65°C
Sound power level: 53 dB(A)

Refrigerant: R32

Technical specifications, see page 20.























#### **AWC12** – R32-M

Controller: Touch screen

Energy efficiency: A+++/A++

**SCOP:** 4,71

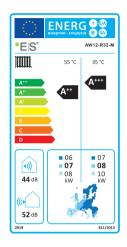
Heating capacity: 11,60 kW

**COP:** 4,90

Max. temperature outlet: 58 °C Working range: -25°C to +65 °C Sound power level: 52 dB(A)

Refrigerant: R32

Technical specifications, see page 20.

















#### **AWC15** – R32-M

Controller: Touch screen

Energy efficiency: A+++ / A++

**SCOP:** 4,98


Heating capacity: 15,30 kW

**COP:** 5,06

Max. temperature outlet: 58 °C Working range: -25°C to +65°C Sound power level: 58 dB(A)

Refrigerant: R32

Technical specifications, see page 21.



















120293







#### **AWC19** – R32-M

Controller: Touch screen

Energy efficiency: A+++ / A++

**SCOP:** 4,85

Heating capacity: 18,50 kW

**COP:** 5,01

Max. temperature outlet: 58 °C Working range: -25°C to +65°C Sound power level: 61 dB(A)

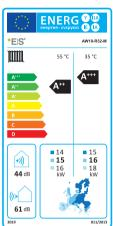
Refrigerant: R32

Technical specifications, see page 21.





120295













### **AWT6** – R32-M

Controller: Touch screen

Energy efficiency: A+++ / A++

**SCOP:** 4,74

Heating capacity: 6,50 kW

**COP:** 4,70

Max. temperature outlet:  $58 \, ^{\circ}\text{C}$  Working range:  $-25 \, ^{\circ}\text{C}$  to  $+65 \, ^{\circ}\text{C}$ 

Sound power level: 52 dB(A)

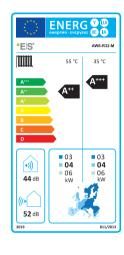
Tank: 250 liter

Tank type: Stainless steel

Refrigerant: R32

Technical specifications,

see page 22.
























#### **AWT9** – R32-M

Controller: Touch screen

Energy efficiency: A+++ / A++

**SCOP:** 4.73

Heating capacity: 9,20 kW

**COP:** 4,71

Max. temperature outlet: 58 °C Working range: -25°C to +65 °C Sound power level: 53 dB(A)

Tank: 250 liter

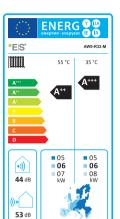
Tank type: Stainless steel

Refrigerant: R32

Technical specifications,

see page 22.



















### **AWT12** – R32-M

Controller: Touch screen

Energy efficiency: A+++ / A++

**SCOP:** 4.71

Heating capacity: 11,60 kW

**COP:** 4,90

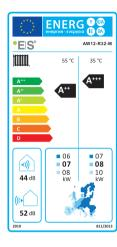
Max. temperature outlet: 58 °C Working range: -25°C to +65°C Sound power level: 52 dB(A)

Tank: 250 liter

Tank type: Stainless steel

Refrigerant: R32

Technical specifications, see page 22.
























#### **AWST6** – R32-M

Controller: Touch screen

Energy efficiency: A+++ / A++

**SCOP:** 4.74

Heating capacity: 6,50 kW

**COP:** 4,70

Max. temperature outlet: 58 °C

Working range: -25°C to +65 °C

Sound power level: 52 dB(A)

**Tank:** 250 liter "DHW storage type"

Tank type: SUS316 Steel

Tap profile: L

Tap water efficiency: A+

Refrigerant: R32


Technical specifications,


see page 23.















A+++

Low noise





### **AWST9** – R32-M

Controller: Touch screen

Energy efficiency: A+++ / A++

**SCOP:** 4.73

Heating capacity: 9,20 kW

**COP:** 4,71

Max. temperature outlet: 58 °C Working range: -25°C to +65 °C

Sound power level: 53 dB(A)

Tank: 250 liter "DHW storage type"

Tank type: SUS316 Steel

Tap profile: L

Tap water efficiency: A+


Refrigerant: R32

Technical specifications,

see page 23.























#### **AWST12** – R32-M

Controller: Touch screen

Energy efficiency: A+++ / A++

**SCOP:** 4.71

Heating capacity: 11,60 kW

**COP:** 4,90

Max. temperature outlet: 58 °C Working range: -25°C to +65°C

Sound power level: 52 dB(A)

Tank: 250 liter "DHW storage type"

Tank type: SUS316 Steel

Tap profile: ∟

Tap water efficiency: A+


Refrigerant: R32

Technical specifications,

see page 23.



120292 120329

















### **AWST15** – R32-M

Controller: Touch screen

Energy efficiency: A+++ / A++

**SCOP:** 4.98

Heating capacity: 15,30 kW

**COP:** 5.06

Max. temperature outlet: 58 °C Working range: -25°C to +65°C Sound power level: 58 dB(A)

**Tank:** 250 liter "DHW storage type"

Tank type: SUS316 Steel

Tap profile: ∟


120293

Tap water efficiency: A+

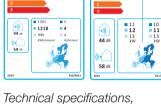
Refrigerant: R32



120329







see page 23.















#### **NPH6** – V7-S

**Controller:** Touch screen **Energy efficiency:** A+++

**SCOP:** 4,47

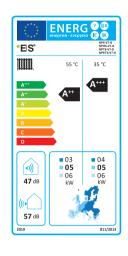
Heating capacity: 6,21 kW

**COP:** 5,87

Max. temperature outlet: 55 °C Working range: -25°C to +65°C Sound power level: 57 dB(A)

Refrigerant: R410A

Technical specifications, see page 24.

















#### **NPH9** – V7-S

**Controller:** Touch screen **Energy efficiency:** A++

**SCOP:** 3,99

Heating capacity: 10,10 kW

**COP:** 4,65

Max. temperature outlet:  $55~^{\circ}\text{C}$  Working range:  $-25^{\circ}\text{C}$  to  $+65~^{\circ}\text{C}$ 

Sound power level: 58 dB(A)

Refrigerant: R410A

Technical specifications, see page 24.



















120277



120274





#### **NPH11** – V7-S

**Controller:** Touch screen **Energy efficiency:** A++

**SCOP:** 3,92

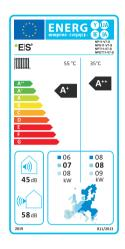
Heating capacity: 11,50 kW

**COP:** 5,05

Max. temperature outlet: 55 °C Working range: -25°C to +65 °C Sound power level: 58 dB(A)

Refrigerant: R410A

Technical specifications, see page 24.



\*EIS















### **NPH13** – V7-S

Controller: Touch screen
Energy efficiency: A++

**SCOP:** 4,08

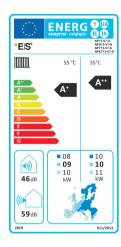
**Heating capacity:** 12,60 kW

**COP:** 4,77

Max. temperature outlet: 55 °C
Working range: -25°C to +65°C
Sound power level: 59 dB(A)

Refrigerant: R410A

Technical specifications, see page 24.























120282 120279





### **NPT6** – V7-S

Controller: Touch screen Energy efficiency: A+++

**SCOP:** 4,47

Heating capacity: 6,21 kW

**COP:** 5,87

Max. temperature outlet: 55 °C Working range: -25°C to +65°C Sound power level: 57 dB(A)

Tank: 250 liter

Tank type: Stainless steel

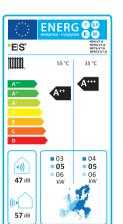
Refrigerant: R410A

Technical specifications,

see page 25.

120273



















### **NPT9** – V7-S

**Controller:** Touch screen **Energy efficiency:** A++

**SCOP:** 3,99

Heating capacity: 10,10 kW

**COP:** 4,65

Max. temperature outlet: 55 °C
Working range: -25°C to +65°C
Sound power level: 58 dB(A)

Tank: 250 liter

Tank type: Stainless steel

Refrigerant: R410A

Technical specifications,

see page 25.





















#### **NPT11** – V7-S

Controller: Touch screen Energy efficiency: A++

**SCOP:** 3,92

Heating capacity: 11,50 kW

**COP:** 5,05

Max. temperature outlet: 55 °C Working range: -25°C to +65°C Sound power level: 58 dB(A)

Tank: 250 liter

Tank type: Stainless steel

Refrigerant: R410A

Technical specifications,

see page 25.



120275

















### **NPT13** – V7-S

Controller: Touch screen Energy efficiency: A++

**SCOP:** 4,08

Heating capacity: 12,60 kW

**COP:** 4,77

Max. temperature outlet: 55 °C
Working range: -25°C to +65°C
Sound power level: 59 dB(A)

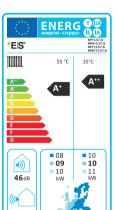
Tank: 250 liter

**Tank type:** Stainless steel **Refrigerant:** R410A

Technical specifications, see page 25.





















### **ES Heat Pump Stand**

ES heat pump stands are made from a robust and whether resistant materials. The width can be adjusted according to the heat pump model. With adjustable feet the heat pump can be positioned also on not so straight floor surface to a horizontal position. Vibration dampers prevent amplification of the sound level and spreading of the vibrations to the floor.

Just two ES Stand models are needed for a range of heat pumps from 6kW and up to 20kW.

The stands come in two colour variations, silver and and dark grey and for single fan or dual fan outdoor unit.

#### **OUS40-45** Silver



#### **OUS40-45** Gray



	Single f	an units	Dual fa	n units
Model	OUS40-45-G	OUS40-45-S	OUS40-55-G	OUS40-55-S
Article number	120244	120263	120245	120264

### **ES Drain Pan Kit**

The drain pan kit collects the condensing water from the outdoor unit to a centralized drain, so no ice sheet can form under the unit. It is designed for an easy and fast installation for all AW-R32-M and NP-V7-S outdoor units. There are 2 models, Drain pan 6/12 kW R32/R410a and Drain pan EPS 15/19 kW R32.

Drain pan 6/12 kW R32/R410a has a 140 W heating cable that connects directly to the original bottom tray heater contact. The outlet has a 5/4 inch treaded connector for drain pipe where the 1,5 meter heating cable is routed.

Drain pan EPS 15/19 kW R32 is molded in the heat pump shape in an insulating EPS material that isolates for the cold. This is an "on the ground" system where the 2 inch drain hole is put directly on top to the drain in the ground. Suitable self-adjusting electric heater is recommended in cold area operations.

# **Drain pan** 6/12 kW R32/R410a 120302



Drain Pan mounted on heat pump (green).

### **Drain pan**EPS 15/19 kW R32





Drain Pan mounted on heat pump.

### **Technical Specification** Heat Pumps

### AWC - R32-M (6-12 kW)

	Unit	AWC6-R32-M	AWC9-R32-M	AWC12-R32-M	
Article number (indoor/outdoor unit)		120295/120290	120295/120291	120295/120292	
ErP Energy efficiency class		A+++ / A++	A+++ / A++	A+++ / A++	
SCOP 35°C (floor heating) EN 14825		4,74	4,73	4,71	
Heating mode (A7/W35)					
Heating capacity*	kW	3,50 - 6,50	4,30 - 9,20	5,50 - 11,60	
COP max - Coefficient of Performance*		4,70	4,71	4,90	
Rated input power*	kW	0,75 – 1,41	0,92 – 2,10	1,10 – 2,68	
Max. temperature of heating water	°C		58		
Operating range heating	°C		-25 to +45		
DHW Tank					
Туре		/	/	/	
Volume	I	/	/	/	
Cooling mode					
Cooling capacity**	kW	6,22 – 7,45	6,70 – 9,50	7,00 – 9,80	
EER max - Energy Efficiency Ratio**		4,45	4,60	3,80	
Min. temperature of cooling water	°C		7		
Operating range cooling	°C		0 to +65		
Power supply – specifications					
Outdoor unit	V/ph/fuse	230V / 1-ph / 10 A/C	230V / 1-p	oh / 16 A/C	
Indoor unit	V/ph/fuse		230V / 1-ph / 6A/C		
Anti freeze protection outdoor	V/ph/fuse	e 230V / 1-ph / 6A/C			
Refrigerant specification					
Type / Mass of refrigerant	kg	R32 / 0,90	R32 / 1,40	R32 / 1,80	
Type of connection between indoor- outdoor unit		Hydraulic connection			
Dimensions of hydraulic pipes connectors			G1"		

	Unit	AWC6-R32-M	AWC9-R32-M	AWC12-R32-M		
Controller						
Controller Type		LCD Touch Screen				
LCD Size			4,3″			
Controller features		2x Mixing Hea	iting Circuit + 2x Mixing + DHW Heating	Cooling Circuit		
Internet connection			Serial Integrated			
Sound power and sound pressure level						
Sound power level LwA - Indoor unit	dB(A)	/	/	/		
Sound power level LwA - Outdoor unit***	dB(A)	52	53	52		
Sound pressure level on distance						
Outdoor unit - 1 m	dB(A)	44	45	44		
Outdoor unit - 5 m	dB(A)	30	31	30		
Outdoor unit - 10 m	dB(A)	24	25	24		
Outdoor unit - 15 m	dB(A)	20	21	20		
Net dimensions						
Indoor unit (WxHxD)	mm		450 x 380 x 135			
Outdoor unit (WxHxD)	mm	1010 x 735 x 370	1165 x 885 x 370	1165 x 885 x 370		
Net weight						
Indoor unit / Outdoor unit	kg	10 / 67	10 / 80	10 / 85		
Serial integrated components						
Electrical flow heater	kW/ph	/	/	/		
Circulation water pump - A energy class	type	Wile	o Para 25-130/9-87/IPV	/M1		
Temperature Sensors		Serial Integrated - All				
3-way diverting valve for DHW tank		/	/	/		
Expansion vessel heating water	I	/	/	/		

<sup>(\*)</sup> Measured according to standard EN 14511. Heating condition: water inlet/outlet temperature 30 °C/35 °C, ambient temperature DB/WB 7 °C/6 °C.

<sup>(\*\*)</sup> Measured according to standard EN 14511. Cooling condition: water inlet/outlet temperature 18°C and ambient temperature 35°C

<sup>(\*\*\*)</sup> Measured according to standard EN 12102.

	Unit	AWC15-R32-M	AWC19-R32-M	
Article number (indoor/outdoor unit)		120295/120293	120295/120294	
ErP Energy efficiency class		A+++ / A++	A+++ / A++	
SCOP 35°C (floor heating) EN 14825		4,98	4,85	
Heating mode (A7/W35)				
Heating capacity*	kW	6,00 - 15,30	9,20 - 18,50	
COP max - Coefficient of Performance*		5,06	5,01	
Rated input power*	kW	1,22 – 3,20	1,83 – 4,14	
Max. temperature of heating water	°C	5	8	
Operating range heating	°C	-25 to	o +45	
DHW Tank				
Туре		/	/	
Volume	I	/	/	
Cooling mode				
Cooling capacity**	kW	7,20 – 18,50	8,50 – 22,50	
EER max - Energy Efficiency Ratio**		5,42	5,12	
Min. temperature of cooling water	°C	-	7	
Operating range cooling	°C	0 to	+65	
Power supply - specifications				
Outdoor unit	V/ph/fuse	400V / 3-p	h / 16 A/C	
Indoor unit	V/ph/fuse	230V / 1-	ph / 6A/C	
Anti freeze protection outdoor	V/ph/fuse 230V / 1-ph / 6A/C			
Refrigerant specification				
Type / Mass of refrigerant	kg	R32 / 2,55	R32 / 2,60	
Type of connection between indoor-outdoor unit		Hydraulic o	connection	
Dimensions of hydraulic pipes connectors		G1-	1/4"	

	Unit	AWC15-R32-M	AWC19-R32-M		
Controller					
Controller Type		LCD Tou	ch Screen		
LCD Size		4	-,3″		
Controller features		2x Mixing Heating Circuit + DHW	+ 2x Mixing Cooling Circui Heating		
Internet connection		Serial Ir	ntegrated		
Sound power and sound pressure level					
Sound power level LwA - Indoor unit	dB(A)	/	/		
Sound power level LwA - Outdoor unit***	dB(A)	58	61		
Sound pressure level on distance					
Outdoor unit - 1 m	dB(A)	50	53		
Outdoor unit - 5 m	dB(A)	36	39		
Outdoor unit - 10 m	dB(A)	30	33		
Outdoor unit - 15 m	dB(A)	27	30		
Net dimensions					
Indoor unit (WxHxD)	mm	450 x 3	80 x 135		
Outdoor unit (WxHxD)	mm	1085 x 1	450 x 390		
Net weight					
Indoor unit / Outdoor unit	kg	10 / 120	10 / 140		
Serial integrated components					
Electrical flow heater	kW/ph	/	/		
Circulation water pump - A energy class	type	Wilo Para 25-1	30/9-87/IPWM1		
Temperature Sensors		Serial Integrated - All			
3-way diverting valve for DHW tank		/	/		
Expansion vessel heating water	I	/	/		

<sup>(\*)</sup> Measured according to standard EN 14511. Heating condition: water inlet/outlet temperature 30°C/35°C, ambient temperature DB/WB 7°C/6°C.

<sup>(\*\*)</sup> Measured according to standard EN 14511. Cooling condition: water inlet/outlet temperature 18°C and ambient temperature 35°C

<sup>(\*\*\*)</sup> Measured according to standard EN 12102.

### AWT - R32-M (6-12 kW)

	Unit	AWT6-R32-M	AWT9-R32-M	AWT12-R32-M	
Article number (indoor/outdoor unit)		120296/120290	120296/120291	120296/120292	
ErP Energy efficiency class		A+++ / A++	A+++ / A++	A+++ / A++	
SCOP 35°C (floor heating) EN 14825		4,74	4,73	4,71	
Heating mode (A7/W35)					
Heating capacity*	kW	3,50 - 6,50	4,30 - 9,20	5,50 - 11,60	
COP max - Coefficient of Performance*		4,70	4,71	4,90	
Rated input power*	kW	0,75 – 1,41	0,92 – 2,10	1,10 – 2,68	
Max. temperature of heating water	°C		58		
Operating range heating	°C		-25 to +45		
DHW Tank					
Туре		Stainless steel tank – fresh water system			
Volume	1	250			
Cooling mode					
Cooling capacity**	kW	6,22 – 7,45	6,70 – 9,50	7,00 – 9,80	
EER max - Energy Efficiency Ratio**		4,45	4,60	3,80	
Min. temperature of cooling water	°C		7		
Operating range cooling	°C		0 to +65		
Power supply - specifications					
Outdoor unit	V/ph/fuse	230V / 1-ph / 10A/C	230V / 1- <sub>I</sub>	oh / 16A/C	
Indoor unit + electric flow heater	V/ph/fuse	230V /3-p	h / 25A/C or 400V / 3-p	oh / 16A/C	
Anti freeze protection outdoor	V/ph/fuse		230V / 1-ph / 6A/C		
Refrigerant specification					
Type / Mass of refrigerant	kg	R32 / 0,90	R32 / 1,40	R32 / 1,80	
Type of connection between indoor- outdoor unit		Hydraulic connection			
Dimensions of hydraulic pipes connectors		G1"			
Controller					

#### (\*) Maggurad according to standard EN 14

	Unit	AWT6-R32-M	AWT9-R32-M	AWT12-R32-M		
Controller Type		LCD Touch Screen				
LCD Size		4,3″				
Controller features		2x Mixing Hea	ating Circuit + 2x Mixing + DHW Heating	Cooling Circuit		
Internet connection			Serial Integrated			
Sound power and sound pressure level						
Sound power level LwA - Indoor unit	dB(A)	/	/	/		
Sound power level LwA - Outdoor unit***	dB(A)	52	53	52		
Sound pressure level on distance						
Outdoor unit - 1 m	dB(A)	44	45	44		
Outdoor unit - 5 m	dB(A)	30	31	30		
Outdoor unit - 10 m	dB(A)	24	25	24		
Outdoor unit - 15 m	dB(A)	20	21	20		
Net dimensions						
Indoor unit (WxHxD)	mm		600 x 1780 x 680			
Outdoor unit (WxHxD)	mm	1010 x 735 x 370	1165 x 885 x 370	1165 x 885 x 370		
Net weight						
Indoor unit / Outdoor unit	kg	125 / 67	125 / 80	125 / 85		
Serial integrated components						
Electrical flow heater	kW	6 (9) kW - 2x 3kW (+ 3 kW)				
Circulation water pump - A energy class	type	Wilo Para 25-130/9-87/IPWM1				
Temperature Sensors		Serial Integrated - All				
3-way diverting valve for DHW tank			Serial Integrated			
Expansion vessel heating water	I		11			

(\*\*\*) Measured according to standard EN 12102.

<sup>(\*)</sup> Measured according to standard EN 14511. Heating condition: water inlet/outlet temperature 30°C/35°C, ambient temperature DB/WB 7°C/6°C.

<sup>(\*\*)</sup> Measured according to standard EN 14511. Cooling condition: water inlet/outlet temperature 18°C and ambient temperature 35°C

### AWST - R32-M (6-15 kW)

	Unit	AWST6 - R32M	AWST9 - R32M	AWST12 - R32M	AWST15 - R32M	
Article number (indoor/outdoor unit)		120329/120290	120329/120291	120329/120292	120329/12029	
ErP Energy efficiency class		A+++ / A++	A+++ / A++	A+++ / A++	A+++ / A++	
SCOP 35°C (floor heating) EN 14825		4,74	4,73	4,71	4,98	
Tap water profile			L/.	A+		
Heating mode (A7/W35)						
Heating capacity*	kW	3,50 – 6,50	4,30 – 9,20	5,50 – 11,60	6,00 – 15,30	
COP max - Coefficient of Performance*		4,70	4,71	4,90	5,06	
Rated input power*	kW	0,75 – 1,41	0,92 – 2,10	1,10 – 2,68	1,22 – 3,20	
Max. temperature of heating water	°C		5	i8		
Operating range heating	°C		-25 t	0 +45		
DHW Tank						
Туре			SUS316 Steel, D	HW storage type		
Volume	1		2	50		
Cooling mode						
Cooling capacity**	kW	6,22 – 7,45	6,70 – 9,50	7,00 – 9,80	7,20 – 18,50	
EER max - Energy Efficiency Ratio**		4,45	4,60	3,80	5,42	
Min. temperature of cooling water	°C		-	7		
Operating range cooling	°C		0 to	+65		
Power supply - specifications						
Outdoor unit	V/ph/fuse	230V / 1-ph / 10A/C			400V / 3-ph / 16A/C	
Indoor unit + electric flow heater	V/ph/fuse	230\	//3-ph/25A/C	or 400V / 3-ph / 10	6A/C	
Anti freeze protection outdoor	V/ph/fuse	230V / 1-ph / 6A/C				
Refrigerant specification						
Type / Mass of refrigerant	kg	R32 / 0,90	R32 / 1,40	R32 / 1,80	R32 / 2,55	
Type of connection between indoor- outdoor unit		Hydraulic connection				
Dimensions of hydraulic pipes connectors	3		G1"		G1-1/4"	

<sup>(\*)</sup> Measured according to standard EN 14511. Heating condition: water inlet/outlet temperature 30°C/35°C, ambient temperature DB/WB 7°C/6°C.

	Unit	AWST6 - R32M	AWST9 - R32M	AWST12 - R32M	AWST15 - R32M	
Controller						
Controller Type			LCD Tou	ch Screen		
LCD Size			4	,3″		
Controller features		2x Mixii	ng Heating Circuit + DHW	+ 2x Mixing Coolin Heating	g Circuit	
Internet connection			Serial In	tegrated		
Sound power and sound pressure lev	el					
Sound power level LwA - Indoor unit	dB(A)	44	45	45	45	
Sound power level LwA - Outdoor unit***	dB(A)	52	53	52	58	
Sound pressure level on distance						
Outdoor unit - 1 m	dB(A)	44	45	44	50	
Outdoor unit - 5 m	dB(A)	30	31	30	36	
Outdoor unit - 10 m	dB(A)	24	25	24	30	
Outdoor unit - 15 m	dB(A)	20	21	20	27	
Net dimensions						
Indoor unit (WxHxD)	mm		600 x 17	'80 x 680		
Outdoor unit (WxHxD)	mm	1010 x 735 x 370	1165 x 885 x 370	1165 x 885 x 370	1085 x 1450 x 390	
Net weight						
Indoor unit / Outdoor unit	kg	125 / 67	125 / 80	125 / 85	125 / 140	
Serial integrated components						
Electrical flow heater	kW	6 (9) kW - 2x 3kW (+ 3 kW)				
Circulation water pump - A energy class	type	Wilo Para 25-130/9-87/IPWM1				
Temperature Sensors		Serial Integrated - All				
3-way diverting valve for DHW tank			Serial In	tegrated		
Expansion vessel heating water	ı		1	1		

<sup>(\*\*\*)</sup> Measured according to standard EN 12102.

<sup>(\*\*)</sup> Measured according to standard EN 14511. Cooling condition: water inlet/outlet temperature 18°C and ambient temperature 35°C

### NPH - V7-S (6-13 kW)

	Unit	NPH6 V7-S	NPH9 V7-S	NPH11 V7-S	NPH13 V7-S	
Article number (indoor/outdoor unit)		120270/120273	120274/120277	120274/120278	120279/120282	
ErP Energy efficiency class		A+++	A++	A++	A++	
SCOP 35°C (floor heating) EN 14825		4,47	3,99	3,92	4,08	
Heating mode (A7/W35)						
Heating capacity*	kW	2,19 - 6,21	4,33 - 10,10	4,67 - 11,50	4,20 - 12,60	
COP max - Coefficient of Performance*		4,05 - 5,87	4,02 - 4,65	3,83 - 5,05	3,89 - 4,77	
Rated input power*	kW	0,54 - 1,53	0,97 - 2,15	0,92 - 3,03	0,92 - 3,07	
Max. temperature of heating water	°C		5	5		
Operating range heating	°C		-25 to	o +45		
DHW Tank						
Туре		/	/	/	/	
Volume	- 1	/	/	/	/	
Cooling mode						
Cooling capacity**	kW	1,59 - 4,50	2,34 - 5,05	2,17 - 6,74	2,34 - 7,91	
EER max - Energy Efficiency Ratio**		2,52 - 4,32	1,58 - 2,40	2,15 - 3,00	2,33 - 3,12	
Min. temperature of cooling water	°C		-	7		
Operating range cooling	°C		0 to	+65		
Power supply - specifications						
Outdoor + indoor unit	V/ph/fuse	230V/ 1-ph / 230V / 1-ph / 16 A/C				
Refrigerant specification						
Type / Mass of refrigerant	kg	R410A / 1,30	R410A / 2,50	R410A / 2,55	R410A / 3,00	
Type of connection between indoor- outdoor unit		Refrigerant connection				
Dimensions of refrigerant pipes connectors		1/4" - 1/2"	3/8" - 1/2"	3/8" - 1/2"	3/8" - 5/8"	

	Unit	NPH6 V7-S	NPH9 V7-S	NPH11 V7-S	NPH13 V7-S
Controller					
Controller Type			LCD Tou	ch Screen	
LCD Size			4	,3″	
Controller features		2x Mixing Heatin	ng Circuit + 2x Mix	ting Cooling Circuit	+ DHW Heating
Internet connection			Serial In	tegrated	
Sound power and sound pressure level					
Sound power level LwA - Indoor unit	dB(A)	47	43	45	46
Sound power level LwA - Outdoor unit***	dB(A)	57	58	58	59
Sound pressure level on distance					
Outdoor unit - 1 m	dB(A)	49	50	50	51
Outdoor unit - 5 m	dB(A)	35	36	36	37
Outdoor unit - 10 m	dB(A)	29	30	30	31
Outdoor unit - 15 m	dB(A)	26	26	26	27
Net dimensions					
Indoor unit (WxHxD)	mm		410 x 7	50 x 270	
Outdoor unit (WxHxD)	mm	920 x 730 x 353	947 x 755 x 355	1056 x 765 x 414	1154 x 1195 x 460
Net weight					
Indoor unit / Outdoor unit	kg	29 / 52	31 / 67	31 / 70	31 / 118
Serial integrated components					
Electrical flow heater	kW/ph	/	/	/	/
Circulation water pump - A energy class	type		Grundfos UF	PM 25-75 180	
Temperature Sensors			Serial Inte	grated - All	
3-way diverting valve for DHW tank		/	/	/	/
Expansion vessel heating water	I	/	/	/	/

<sup>(\*)</sup> Measured according to standard EN 14511. Heating condition: water inlet/outlet temperature 30°C/35°C, ambient temperature DB/WB 7°C/6°C.

<sup>(\*\*)</sup> Measured according to standard EN 14511. Cooling condition: water inlet/outlet temperature 12°C/7°C and ambient temperature 35°C

<sup>(\*\*\*)</sup> Measured according to standard EN 12102.

	Unit	NPT6-V7-S	NPT9-V7-S	NPT11-V7-S	NPT13-V7-S
Article number (indoor/outdoor unit)		120271/120273	120275/120277	120275/120278	120280/12028
ErP Energy efficiency class		A+++	A++	A++	A++
SCOP 35°C (floor heating) EN 14825		4,47	3,99	3,92	4,08
Heating mode (A7/W35)					
Heating capacity*	kW	2,19 - 6,21	4,33 - 10,10	4,67 - 11,50	4,20 - 12,60
COP max - Coefficient of Performance*		4,05 - 5,87	4,02 - 4,65	3,83 - 5,05	3,89 - 4,77
Rated input power*	kW	0,54 - 1,53	0,97 - 2,15	0,92 - 3,03	0,92 - 3,07
Max. temperature of heating water	°C		5	5	
Operating range heating	°C		-25 to	o +45	
DHW Tank					
Туре		Stainless steel tank - fresh water system			
Volume	I	250			
Cooling mode					
Cooling capacity**	kW	1,59 - 4,50	2,34 - 5,05	2,17 - 6,74	2,34 - 7,91
EER max - Energy Efficiency Ratio**		2,52 - 4,32	1,58 - 2,40	2,15 - 3,00	2,33 - 3,12
Min. temperature of cooling water	°C		=	7	
Operating range cooling	°C		0 to	+65	
Power supply - specifications					
Outdoor + indoor unit + electric flow heater	V/ph/fuse	230V / 3-ph / 25 A/C or 400V / 3-ph / 16 A/C			6 A/C
Refrigerant specification					
Type / Mass of refrigerant	kg	R410A / 1,30	R410A / 2,50	R410A / 2,55	R410A / 3,00
Type of connection between indoor-outd	oor unit	Refrigerant connection			
Dimensions of refrigerant pipes connector	ors	1/4" - 1/2"	3/8" - 1/2"	3/8" - 1/2"	3/8" - 5/8"

(*) Measured according to standard EN 14511. Heating
condition: water inlet/outlet temperature 30°C/35°C,
ambient temperature DB/WB 7°C/6°C.

	Unit	NPT6-V7-S	NPT9-V7-S	NPT11-V7-S	NPT13-V7-S	
Controller						
Controller Type		LCD Touch Screen				
LCD Size			4	,3″		
Controller features		2x Mixing Heatir	ng Circuit + 2x Mix	ting Cooling Circuit	: + DHW Heatin	
Internet connection			Serial In	tegrated		
Sound power and sound pressure level						
Sound power level LwA - Indoor unit	dB(A)	47	43	45	46	
Sound power level LwA - Outdoor unit***	dB(A)	57	58	58	59	
Sound pressure level on distance						
Indoor unit - 1 m	dB(A)	42	32	37	38	
Outdoor unit - 1 m	dB(A)	49	50	50	51	
Outdoor unit - 5 m	dB(A)	35	36	36	37	
Outdoor unit - 10 m	dB(A)	29	30	30	31	
Outdoor unit - 15 m	dB(A)	26	26	26	27	
Net dimensions						
Indoor unit (WxHxD)	mm		600 x 17	780 x 680		
Outdoor unit (WxHxD)	mm	920 x 730 x 353	947 x 755 x 355	1056 x 765 x 414	1154 x 1195 x 460	
Net weight						
Indoor unit / Outdoor unit	kg	125 / 52	130 / 67	130 / 70	125 / 118	
Serial integrated components						
Electrical flow heater	kW		6 (9) kW - 2x	3kW (+ 3 kW)		
Electrical heater in tank	kW	0,5				
Circulation water pump - A energy class	type		Grundfos UF	PM 25-75 180		
Temperature Sensors			Serial Inte	grated - All		
3-way diverting valve for DHW tank		Serial Integrated				
Expansion vessel heating water	I	11				

<sup>(\*\*\*)</sup> Measured according to standard EN 12102.

<sup>(\*\*)</sup> Measured according to standard EN 14511. Cooling condition: water inlet/outlet temperature 12°C/7°C and ambient temperature 35°C.

### **ES Fan Coils**

ES fan coils used for heating purposes, is basically a radiator with a fan that circulates the air around the heat exchanger.

The fan coil uses water as medium and can be used both for heating and cooling. By circulating the air around the heat exchanger, the heat transfer to the air increases dramatically. For heating purposes this means that the water temperature in the heating system can be lowered quite much and keep the desired room temperature. Lower water temperature also increases the efficiency of the heating system.

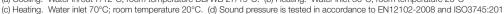
#### The following functions are available and can be adjusted:


- Heating, cooling, dehumidifying and air circulation mode
- Timer operation
- Night mode / silent working
- Fan speed
- Room temperature setting

Automatic keylock activates after 10 seconds without operation.

MODEL	Unit	FCF1550-V3	FCF3100-V3	FCF4600-V3	FCF6300-V3	
Article no.		120265	120266	120267	120268	
(a) Cooling capacity at 12°C	kW	0,75	1,50	2,20	3,10	
(b) Heating capacity at 50°C	kW	0,99	2,00	2,80	4,20	
(c) Heating capacity at 70°C	kW	1,55	3,10	4,60	6,30	
Water flow	l/hour	162	343	471	600	
Pressure drop	kPa	7,00	7,50	19,00	25,00	
Volume heat exchanger	1	0,48	0,85	1,15	1,48	
Max. water pressure	Bar	10				
Water connection	inch	G1/2				
Air flow min/max	m³/hour	50/160	150/320	200/460	300/580	
Power supply	V/Ph/Hz		230/	1/50		
Power consumption	W	14	23	27	33	
(d) Sound level min/max	dB(A)	20/39	18/40	19/42	21/42	
Net dimensions, W x H x D	mm	694 x 580 x 129	894 x 580 x 129	1094 x 580 x 129	1294 x 580 x 129	
Weight	kg	16	22	28	34	

(a) Cooling. Water in/out 7/12°C; room temperature DB/WB 27/19°C. (b) Heating. Water inlet 50°C; room temperature 20°C





### **ES Buffer Tanks**

ES buffer tanks are manufacture from high performance stainless steel for longer lifespan and for high performance. Due to the chosen construction material the system connected to it is not being polluted with particles that could affect other components in the system, as it may happen with traditional black steel buffer tanks.

The slim design of the ES buffer tanks makes sure that the space usage is as less as possible. Both the 100 liter and the 200 liter version need less then  $0.2 \text{ m}^2$  of space when installed. The 100 liter versions includes a wall bracket, so that it can also be mounted on the wall for even less space usage.

Both the 100 and 200 liter models have an additional coil inside to have the possibility for connecting additional heating sources or for preheating the sanitary water.

MODEL	Unit	BT100TC-1	BT100TC-2	BT200TC-1
Article no.	bar	120200	120201	120205
Max water pressure	bar		10	
Water temperature Max.	°C		95	
Volume	I	100	100	200
Hight	mm		1500	
Diameter	mm	3	75	520
Material of inner tank			Stainless steel 304	
Material of coil		Not available Stainless steel 316		steel 316
Insolation – Type / Thickness	mm	Polyurethan / 37,5 Polyur		Polyurethan / 50,0
Colour		White		
Thermometer			Yes	
Weight	kg	25	29	46
Coil	m	Not available	15	20
Coil diameter	mm	Not available 22		22
2 inch/ R50 connector	pcs	1		
Wall bracket		Yes Not ava		Not available
Connections		1 inch, top connections		
Thermowell	pcs		2	



### **ES Multifunctional Tanks**

ES Multifunction Tank – designed to efficiently combine several different heat sources and is very well insulated for minimal heat losses and maximum efficiency.

ES multifunction tank is a complete heating system for residential and hot water heating. The tank has connections for several sources of energy and becomes the "hub" in the house's heating system. It can be used as a clean electric boiler, or connected to solar collector, pellets, heat pump, water-powered wood stove, etc. in combination.

ES Multifunction tanks are constructed in stainless steel. This keeps the system clean, increases efficiency and has a longer lifespan. The tank is therefore approved also as a pure water heater. Corrugated stainless spirals provide maximum heat transfer between the accumulator volume and hot water or solar collector.

The 300 and 500 liter tanks have a 3 kW electric heater built in to increase the capacity of larger hot water needs. This is thermostat regulated from 30–75 °C and it is intended only as a backup for heating hot water.

MODEL	Unit	MWT 75.4	MWT 300.4-3H	MWT 500.4-3H	
Article no.		120177	120175	120176	
Water pressure Max.	bar	10			
Water temperature Max.	°C		95		
Volume	I	75	300	500	
Height	mm	875	1560	1850	
Diameter	mm	476	630	708	
Inner tank and coils		Stainless 304 and 316			
Outer tank		Stainless 304, powder-coated			
Insulation		Polyurethane, 50 mm	Polyurethane, 100 mm	Polyurethane, 70 mm	
Weight (blank)	kg	30	95	120	
Spiral (s) for solar collector/hot water	m	15	10+20+20	15+20+20	
Capacity coils, kW total	kW	4,90	16,30	17,90	
R50 connector	pcs	1	1	2	
Electric heater	kW	-	3	3	
Connections Tank/spirals		1 '' female			



### **Diverting Valve**

LK 525 MultiZone 3W is a motorized 3-way zone valve for On/Off control. The zone valve is designed with a turning slide which allows it to withstand a larger pressure difference and reduces the risk of it stalling after a long intermission. This makes it especially suited for heat pump applications where there can be long intermissions between the changes to the direction of the flow during the warm season.



#### LK 525 MultiZone 3W Diverting valve

•	
Article number (G1"/G11/4")	066106/066107
Working temperature	Min. 5 °C/Max. 80 °C (90 °C briefly)
Ambient temperature	Min. 1 °C/Max. 60 °C
Max. working pressure	1.0 MPa (10 bar)
Max. differential pressure	100 kPa (1 bar)
Leakage	< 0.1% of KVS at 100 kPa
Angle of rotation	60°/360°
Media 1	Water - Glycol/Ethanol mixture max. 50%
Hydraulic connection	G1" or G1 1/4"
Thread standard	G male thread
Actuator	7 VA, 230 VAC, 50 Hz or 7 VA, 24 VAC, 50 Hz
Operation time	8 seconds (60°)
Electrical connection	Fixed wire alternatively Molex®-compatible connector
Signal connector	Single pole SPST
Protection class	IP 40 (Molex®) / IP 44 (Cable)
Material, external cover	Brass EN 12164 CW614N
Material, slide/spindle	PPS Composite
Cable specification	Dimension 3 x 0.75 mm <sup>2</sup>
Wire colours	Blue, brown, black
External insulation	PVC
Connection	Molex® or Molex®-compatible connector, 6-circuit

### **Electrical Heaters**

#### **Customizable heating elements**

The heating elements are designed to fit one common controller that contains a thermostat for manual control, overheat protection and a contactor which enables a fully automatic control via ES heat pumps. Heating capacities of the heating elements range from 1,5 kW and up to 9 kW to provide an optimal solution for each house. Suitable for 230 V and 400 V connection.



#### Control box G2"

FEATURES	ARTICLE NUMBER	SUITABLE FOR
Automatic control via heat pump     Manual control via thermostat     Overheat protection	11245KP	Heating elements with G2" connection (whole range).



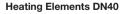
#### **Heating Elements G2"**

LENGTH	ARTICLE NUMBER	OUTPUT POWER	CONNECTION
280 mm	121001	6,0 kW	G2"
390 mm	11081	4,5 kW	G2"
390 mm	11082	6,0 kW	G2"
390 mm	11084	9,0 kW	G2"
485 mm*	112311	4,5 kW	G2"
485 mm*	112312	6,0 kW	G2"
485 mm*	112314	9,0 kW	G2"



#### Heating elements for AWT and NPT units

ES indoor units AWT and NPT have a standard built-in 9 kW Inline back up electrical heater. Those can be modified to a lower power with the 270 mm heating elements to 6 kW or even 3 kW according to local regulations.



LENGTH	ARTICLE NUMBER	OUTPUT POWER	CONNECTION
270 mm	SP201024	3 kW (3 x 1,0 kW)	DN40
270 mm	SP201025	6 kW (3 x 2,0 kW)	DN40





### **Dirtmagplus Filter**

### Multifunction device in composite with dirt separator, magnets and strainer.

The DIRTMAGPLUS® multifunction device is composed of two separate components arranged in series: a dirt separator and an interchangeable strainer.

The presence of these two components allows for continuous protection of the generator and devices from any impurities that form in the hydraulic circuit both at the time of system start-up and in normal operating conditions.

Ferrous impurities are also trapped inside the body of the device thanks to the action of the two magnets inserted in a special removable outer ring.

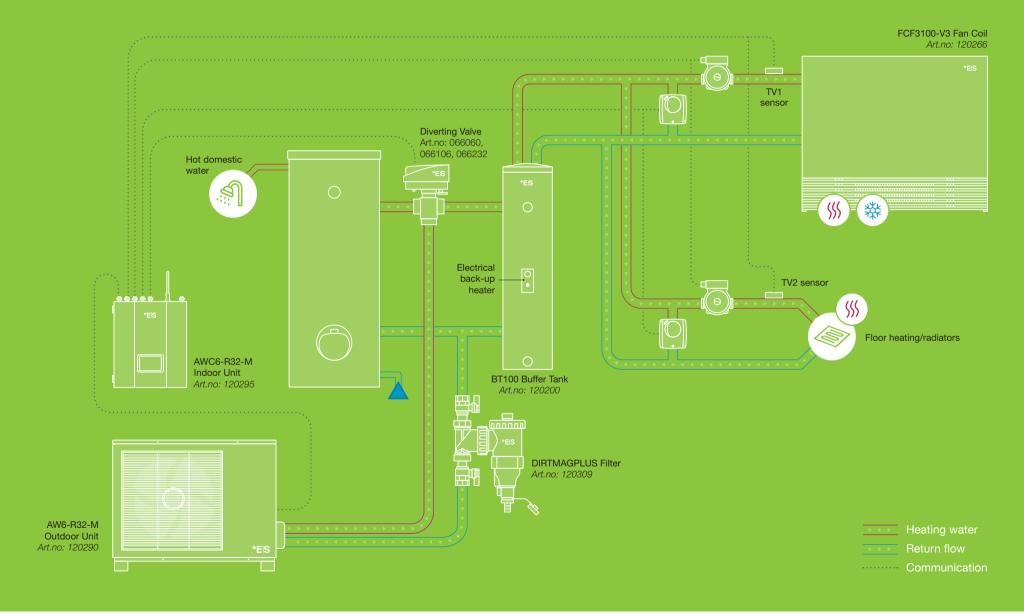


#### **Dirmagplus Filter**

Article number	120309
Medium	Water, glycol solutions
Max. percentage of glycol	30%
Maximum working pressure	3 bar
Working temperature range	0-90°C
Ring system magnetic induction	2 x 0,30 T
Initial cleaning strainer mesh size (blue supplied) Ø	0,30 mm
Maintenance strainer mesh size (grey-spare part code F49474/GR) Ø	0,80 mm
Device internal volume	0,40



### **ES Products in a System**



### What we do

ES products are design to modernize your existing heating system cost efficiently step by step and therefore provide minimal time to return your investment.

In addition, our products are easy to install and to combine with other ES products as well as the existing heating products of other brands.

Save on your heating costs by adding the heat pump to your existing heating system. Use ES air-to-water heat pumps.

Cost-effective, convenient and environmentally friendly.

### **About Energy Save**

Swedish Energy Save develops and offers cost-effective, smart and flexible products for maximum energy efficiency. We have many years of experience in developing heat pumps for the Nordic market with more than 10,000 units installed. We work with the industries best partners for your building. We package Scandinavian cutting-edge expertise and innovative energy technology through prefabricated energy modules.

Our main target is to always be the market leader offering the best comparison of price to performance ratio to our customers.

Sweden: ES Energy Save Holding AB (publ) · Nitgatan 2, SE-441 38 Alingsås, Sweden

Norway: Energy Save AS · Kirkeveien 50, 1396 Hvalstad, Norway

Slovenia: Energy Save Nordic D.O.O. · Tržaška cesta 85, 2000 Maribor, Slovenia





•EIS ENERGY SAVE